Name \_\_\_\_\_

Word Find

J	1	V	Μ	U	W	Т	Р	Н	R	Q	Ν	Т	Α	Ν	Ν	1	Ν	G	
		-		-			-			- •						1			1
Μ	0	С	С	Α	S	I	Ν	S	0	V	L	L	Т	Х	Ζ	Η	D	R	Μ
I	Ρ	В	G	Н	В	Н	R	Е	Т	R	А	D	I	Т	I	0	Ν	А	L
Υ	W	U	В	Q	U	С	U	Н	G	Α	Ν	Κ	Ρ	L	Α	R	0	W	В
V	U	С	Α	L	F	Q	М	Ν	В	С	Μ	S	I	Q	W	S	Е	Н	R
Т	Y	Κ	U	I	F	0	Ρ	А	Т	S	D	Ρ	F	G	Н	Е	J	Ι	Κ
L	Ζ	S	Х	Ρ	Α	R	F	L	Е	С	Н	Е	Е	С	V	В	Ν	D	Μ
Q	L	Κ	W	Е	L	R	Т	Y	U	Ι	0	Α	Ρ	D	А	S	D	Е	F
G	Н	Ι	J	В	0	W	А	Ν	D	Α	R	R	0	W	Е	Κ	L	Ζ	Х
Ρ	С	Ν	V	В	Ν	Μ	Т	Ρ	Υ	Т	0	Ι	U	Υ	Т	R	Е	W	Q
R	Е	L	Κ	Е	J	В	L	А	D	D	Е	R	Н	G	F	D	S	J	Α
Е	Μ	Μ	Ν	V	R	С	А	Х	Ζ	Ρ	0	Ν	I	U	Н	I	D	Е	Υ
D	Т	R	Μ	В	Е	W	Т	Q	Α	S	D	F	D	G	G	Н	J	R	Κ
А	L	Ζ	Μ	Ι	Ν	Х	L	В	V	В	С	Ζ	Q	0	U	W	R	Κ	Т
Т	L	Μ	U	S	С	L	Е	Κ	J	R	Н	G	F	D	Ν	S	V	Υ	Α
0	Y	Н	Ν	0	L	Α	Κ	0	Т	Α	I	L	С	В	S	S	F	Κ	L
R	I	Е	С	Ν	V	Х	Ν	Ζ	K	Ι	Υ	L	W	Н	W	J	Ρ	W	Μ
S	Т	0	Μ	А	С	Н	D	L	J	Ν	Н	Α	Ζ	1	1	Q	J	Μ	0
V	L	Ρ	С	S	Ζ	Х	W	Κ	0	S	Ι	Ν	Е	W	Q	Ρ	Μ	Ρ	Κ
F	Н	G	F	L	Е	S	Н	Е	R	Т	V	Ν	Υ	D	Х	Μ	S	А	С

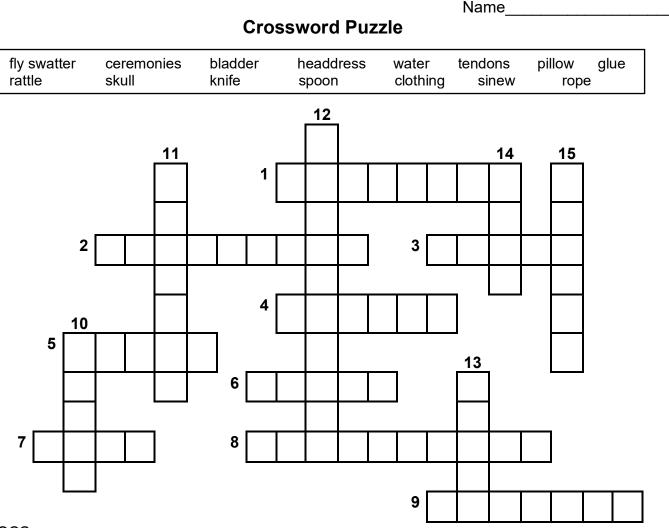
Words run across, up and down, and slanted.

BOW AND ARROW MOCCASINS TRADITIONAL FLESHER RAWHIDE PARFLECHE SPEAR BLADDER CALF PREDATORS CHIPS PEMMICAN ATLATL BUCKSKIN HUNT SINEW LIVER TIPI STOMACH BRAINS JERKY HIDE LAKOTA STAMPEDE HORSE TENDONS TANNING BISON MUSCLE HORNS GUNS BUFFALO

	1	r	1	r	r		r	$\frown$	J	r		<u> </u>							
J	L	V	Μ	U	W	T	P,	KK )	R	Q	Ν		Α	Ν	Ν	Ι	Ν	G)	Ι
k	0	С	С	А	S(		N	S	8	X	L	L	Τ	Х	Ζ	H	D	R	Μ
Ι	P/	В	G	H	В	(H)	R	Ň		R	X	D		Т		0	Ν	Α	$\Sigma$
Υ	W	U	В	Q	U	X	U	Å	G	A	X	Х	Ρ	L	Α	R	0	W	В
V	U	С	А	L	F	Q	M	N	R	8	M	S		Q	W	S	Е	Н	R
Т	Υ	K	U	Ι	F	0	Ρ	À	T)	S	Ъ	P	) F	G	Н	E	J	Ι	Κ
L	ス	S	Х	P	Α	R	F	L	Ě	С	Н	Ē	E	X	V	В	Ν	D	М
Q	L	$\mathbf{K}$	W	E	L	R	Т	Υ	U		0	Α	À	D	A	S	D	E	F
G	H,			В	0	W	A	Ν	D	A	R	R	0	W	B	Κ	L	Ζ	Х
R	R	N	V	B	Ν	М	Т	Ρ	Y	<b>(</b> T)	Q	Ι	U	Υ	T	R	Е	W	Q
R	E	X	R	E	Z	В	L	Α	D	D	E	R	Н	G	F	D	S	J	А
Е	M	М	N	X	R	C	А	Х	Ζ	Ρ	8	N	Z	U	Н	Ι	D	E	Y
D	Т	R	М	R	Ě	W	Т	Q	Α	S	D	F	D	Ω.	G	Н	J	R	Κ
А	L	Ζ	M		Z	Х		В	V	В	С	Ζ	0	0	X	W	R	Κ	Т
Т	L	(М	U	Ś	С		E)	Κ	J	R	Η	G	Ł	X	Ν	Ş	V (	Y	Α
0	Υ	H	Ν	0		A	X	0	Т	A)	-	L	C	R	S	S	F	Κ	L
R	I	Е	С	N	$\mathbf{i}$	X	N	Ζ	Κ		Υ	L	W.	Н	W	J	Ρ	W	М
S	Т	0	М	A	С	Н	J	L	J	Ν	Н	А	Ζ			Q	J	Μ	0
$\nabla$	L	Ρ	С	S	Ζ	Х	W	Κ	0	S	1	Ν	Е	W)	Ò	Р	M	Ρ	Κ
F	Н	G	F	L	Е	S	Н	Е	R	T	V	Ν	Υ	D	Х	M	s	А	С

Word Find Key

BOW AND ARROW MOCCASINS TRADITIONAL FLESHER RAWHIDE PARFLECHE SPEAR BLADDER CALF PREDATORS CHIPS PEMMICAN ATLATL BUCKSKIN HUNT SINEW LIVER TIPI STOMACH BRAINS JERKY HIDE LAKOTA STAMPEDE HORSE TENDONS TANNING BISON MUSCLE HORNS GUNS BUFFALO

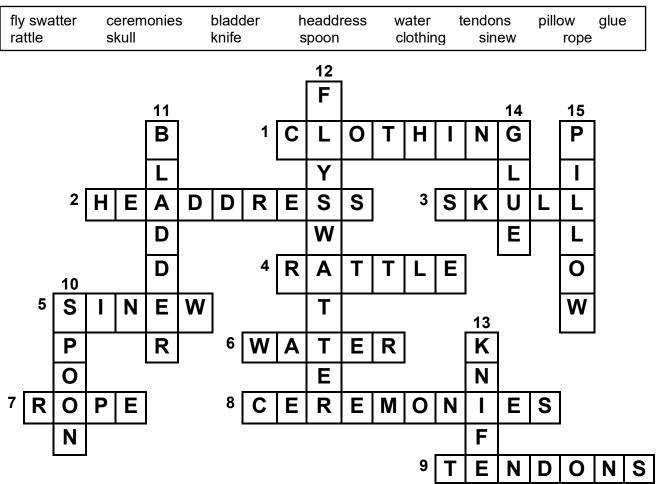


#### ACROSS

- 1. Shirts, dresses and other \_\_\_\_\_ was made from tanned hides.
- 2. An outstanding warrior might earn the right to wear a buffalo horn \_\_\_\_\_\_.
- 3. The buffalo \_\_\_\_\_ was an important sacred item.
- 4. Stringing together buffalo hooves made a good \_\_\_\_\_
- 5. \_\_\_\_\_ made strong thread for sewing tipis and other items.
- 6. A buffalo stomach made a strong, leakproof \_\_\_\_\_ carrier.
- 7. Braiding buffalo hair made it into a strong \_\_\_\_\_
- 8. Special \_\_\_\_\_\_ helped call the buffalo herd close enough for good hunting.
- 9. Sinew came from the buffalo's \_\_\_\_\_.

#### <u>DOWN</u>

- 10. A buffalo horn could be carved into a beautiful and useful \_\_\_\_\_ for dishing up food.
- 11. The buffalo \_\_\_\_\_\_ made a good water bag once it was cleaned well!
- 12. Swishing it back and forth, the buffalo tail made an excellent \_\_\_\_\_\_.
- 13. Some bones could be sharpened into a good \_\_\_\_\_.
- 14. Boiling the buffalo's hooves made a strong, sticky \_\_\_\_\_.
- 15. Stuffing buffalo hair into a hide casing made a soft \_\_\_\_\_.



#### **Crossword Puzzle Key**

#### ACROSS

- 1. Shirts, dresses and other \_\_\_\_\_ was made from tanned hides.
- 2. An outstanding warrior might earn the right to wear a buffalo horn \_\_\_\_\_\_.
- 3. The buffalo \_\_\_\_\_ was an important sacred item.
- 4. Stringing together buffalo hooves made a good \_\_\_\_\_
- 5. \_\_\_\_\_ made strong thread for sewing tipis and other items.
- 6. A buffalo stomach made a strong, leakproof \_\_\_\_\_ carrier.
- 7. Braiding buffalo hair made it into a strong \_\_\_\_\_
- 8. Special \_\_\_\_\_\_ helped call the buffalo herd close enough for good hunting.
- 9. Sinew came from the buffalo's \_\_\_\_\_.

#### <u>DOWN</u>

- 10. A buffalo horn could be carved into a beautiful and useful \_\_\_\_\_ for dishing up food.
- 11. The buffalo \_\_\_\_\_\_ made a good water bag once it was cleaned well!
- 12. Swishing it back and forth, the buffalo tail made an excellent \_\_\_\_\_
- 13. Some bones could be sharpened into a good \_\_\_\_\_.
- 14. Boiling the buffalo's hooves made a strong, sticky \_\_\_\_\_.
- 15. Stuffing buffalo hair into a hide casing made a soft \_\_\_\_\_.

		Buffalo Uses				
	bladder moccasins	paintbrushes shield	spoon parfleche	clothing glue	toys	rattle
1. Buffalo	hide makes sturdy	for walking.				
2				CASM	OCNIS	
2. A rawhi	de can hol	d food or household g	joods.			
				HELR	PAEFC	
3. The buf	falo makes a	good pouch for carry	ing water.			
-0		<u>_</u>		DRAL	BDE	
•	o horn can be carved	•	for eating for	od.		
<del></del>		-		ONPS	0	
	gh hide from a bull but	-	ıg			
				DEHIS	SL	
6 Househ	10 old items can be deco		terns usina ba	one		
			· ·		F A N R S I	FIIS
T. Duffele	-					
7. Bullaio	foot bones make good	I IOF DOYS and	gins.			
	12			YSTO		
8. Tanned	buffalo hide makes go	ood dresses and other	r			
6				GLOC	ΗΤΝΙ	
-	oones and hoofs make	s sticky				
				LGEU		
10. Stringi	ng buffalo hoofs toget	ner makes a noisy				
				TLTR	ΕA	
Bonus que	estion: Fill in the blank	s with the numbered le	etters above t	o reveal the an	swer.	
11. This a	nimal's true name is _	but they a	are commonly	called buffalo.		
1	$-\frac{1}{2}$ $-\frac{1}{3}$ $-\frac{1}{4}$ $-\frac{1}{5}$	<u> </u>	9 10	11 12 13		
•						

#### Buffalo & the Plains Indians

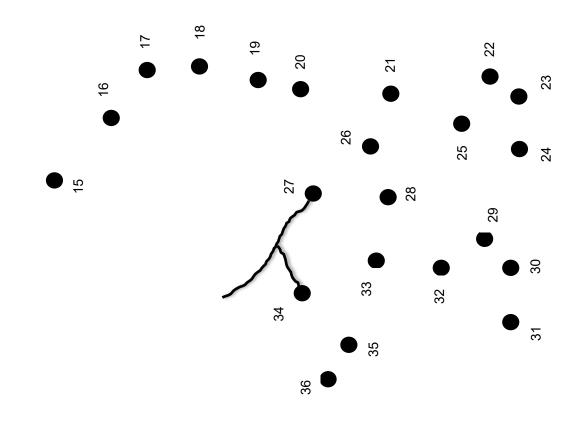
South Dakota State Historical Society Education Kit

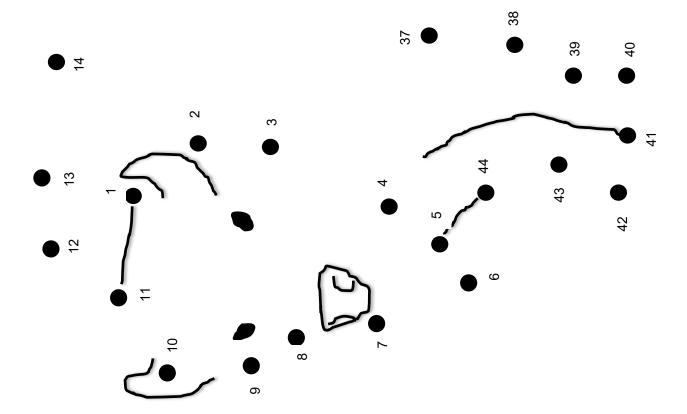
	Buffalo Uses	Word Scramb	le KEY				
bladder moccasins	paintbrushes shield	spoon parfleche		rattle toys			
1. Buffalo hide makes sturdy _	for walki	ng.					
MOCCAS 2	<u>I N S</u>		CASM	OCNIS			
2 2. A rawhide can h	0	old goods.					
<u>PARFL</u> 7	<u>E C H E</u>		HELR	PAEFC			
7 3. The buffalo makes		arrying water.					
BLADDEF 9 4	<u> </u>		DRAL	BDE			
9 4 4. A buffalo horn can be carved		for eating food	I.				
<u>S P O O N</u>			ONPS	0			
11 13 5. The tough hide from a bull b	uffalo can make a s	strong					
<u>SHIELD</u> 10			DEHIS	SL			
10 6. Household items can be dec	corated with colorful	l patterns using bor	ne				
PAINTBR 5	USHES		НВРІТ	ANRSEUS			
5 7. Buffalo foot bones make goo		and girls.					
<u>T O Y S</u>			YSTO				
12 8. Tanned buffalo hide makes g	good dresses and c	other					
<u>CLOTHIN</u>	G		GLOC	ΗΤΝΙ			
6 9. Boiled bones and hoofs makes sticky							
<u>GLUE</u>			LGEU				
3 10. Stringing buffalo hoofs toge	ether makes a noisy	/					
<u>RATTLE</u> 1			TLTRE	ΞA			
Bonus question: Fill in the blan	ks with the number	ed letters above to	reveal the ans	swer.			

11. This animal's true name is \_\_\_\_\_ but they are commonly called buffalo.

 A
 M
 E
 R
 I
 C
 A
 N

 1
 2
 3
 4
 5
 6
 7
 8
 B
 I
 S
 O
 N





#### How Big Is a Buffalo?

**Coloring Sheet Activity** 

#### **Objectives:**

- Participants will identify and use six different colors
- Participants will follow written color cues to correctly color individual worksheets
- Participants will cooperate to place sheets in order needed to form a buffalo head

#### Standards:

South Dakota State Standards for Mathematics

K	1 <sup>st</sup>	2 <sup>nd</sup>	3 <sup>rd</sup>	4 <sup>th</sup>	5 <sup>th</sup>	6 <sup>th</sup>
K.CC.1	1.NBT.1					
K.CC.5						

#### Timeframe: 60 minutes

#### Materials:

In Kit

30 Buffalo head coloring sheets

<u>Provided by instructor or participants</u> Red, brown, black, yellow, light blue, dark blue crayons Scissors Tape 4x4 foot wall space for hanging coloring sheets

#### **Activity Steps:**

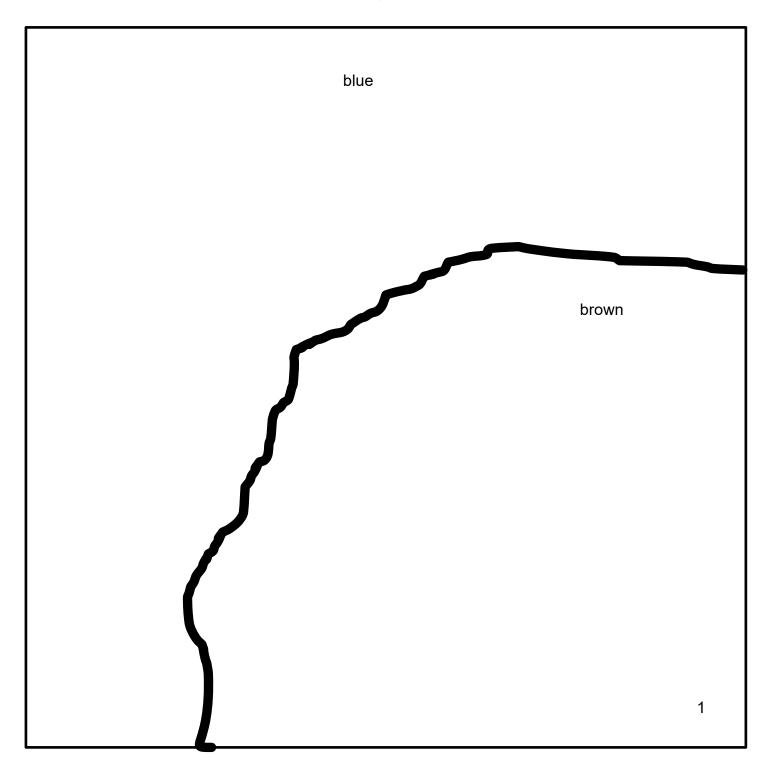
1. Make copies of the coloring sheets for participants. Give each participant at least one sheet to color. All 30 sheets must be completed to create a full buffalo head.

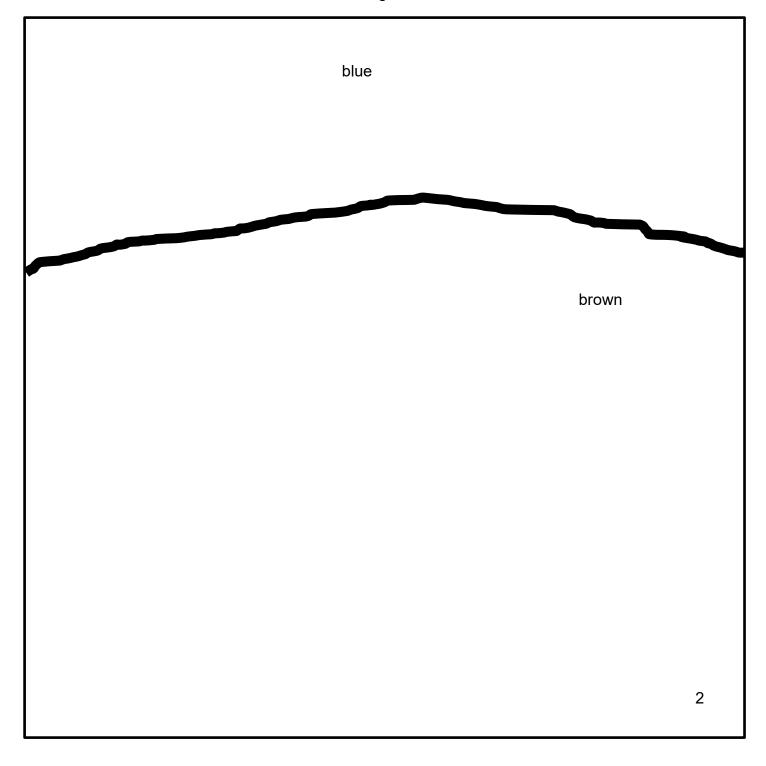
2. Have participants color the sheets using the color indicated for each space. Some spaces are white – they can either be colored white or left uncolored.

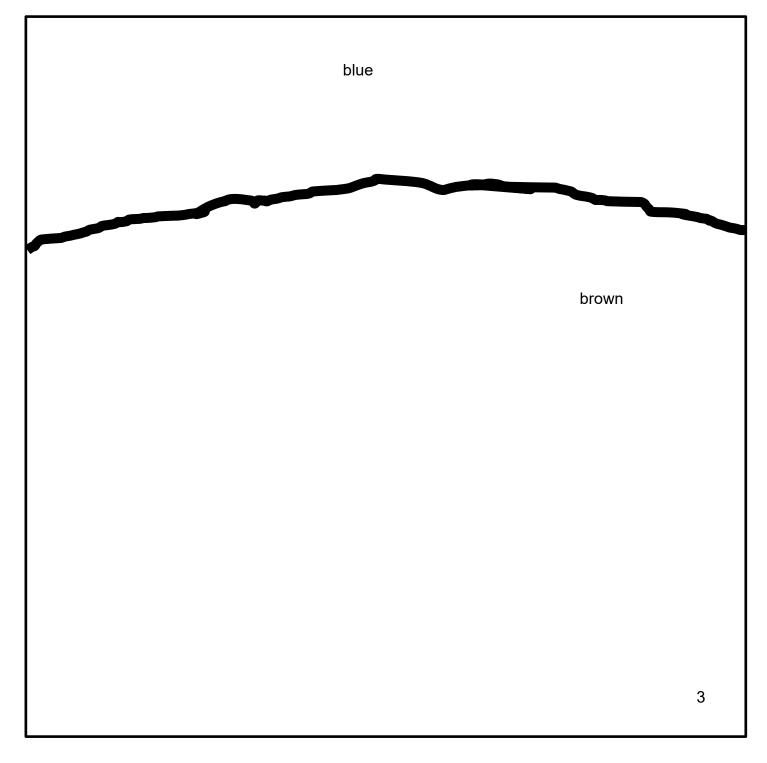
3. Once the sheets are colored, have participants cut out the colored square on each sheet.

4. Have participants work together to order and tape the sheets on the wall to create the buffalo head. Start with the bottom row three feet up the wall from the floor to put the buffalo head at the correct life-size height. There are 4 squares on the two bottom rows, 6 squares in the three rows above them, and 4 squares in the top row. Use the numbers in the lower right corner of the squares to determine proper placement.

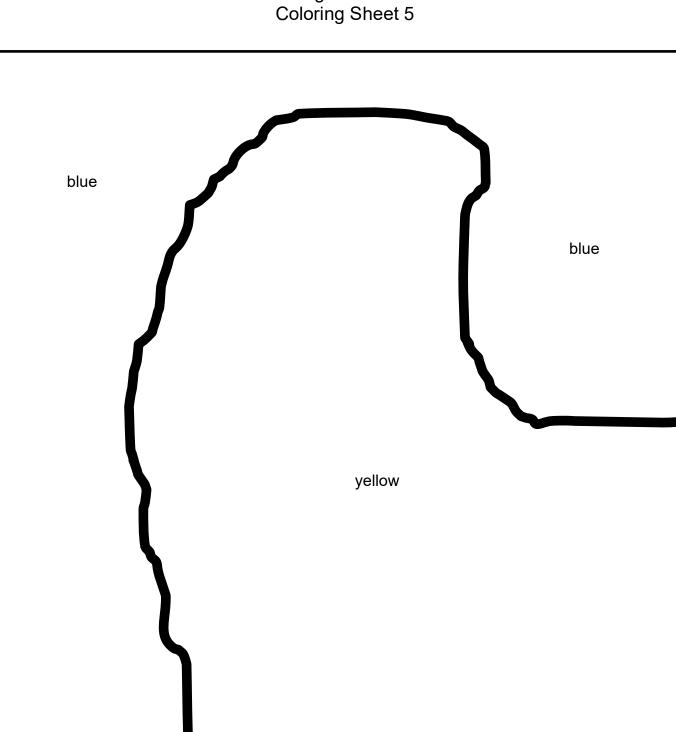
	1	2	3	4	
5	6	7	8	9	10
11	12	13	14	15	16
17	18	19	20	21	22
	23	24	25	26	
	27	28	29	30	





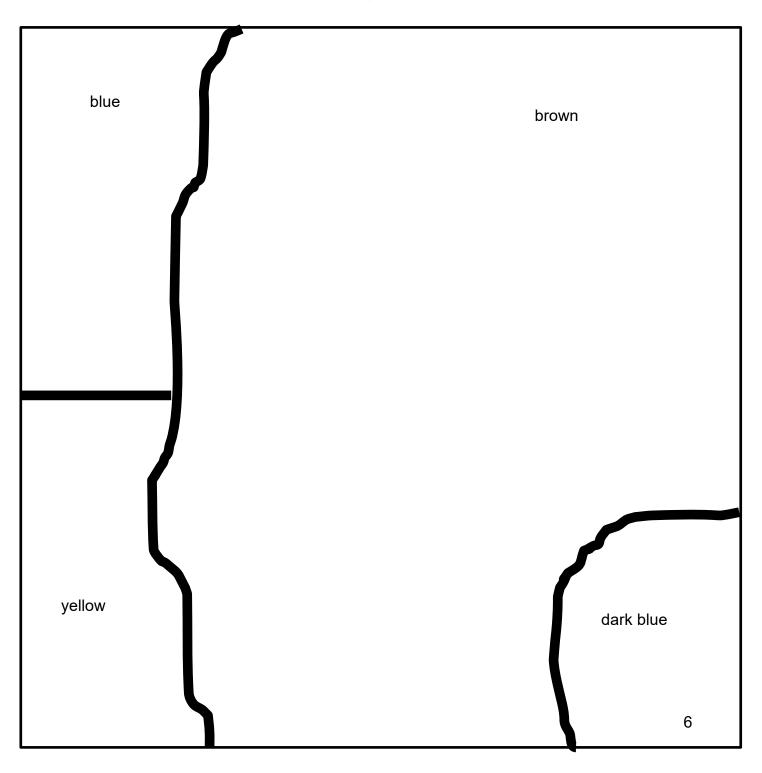


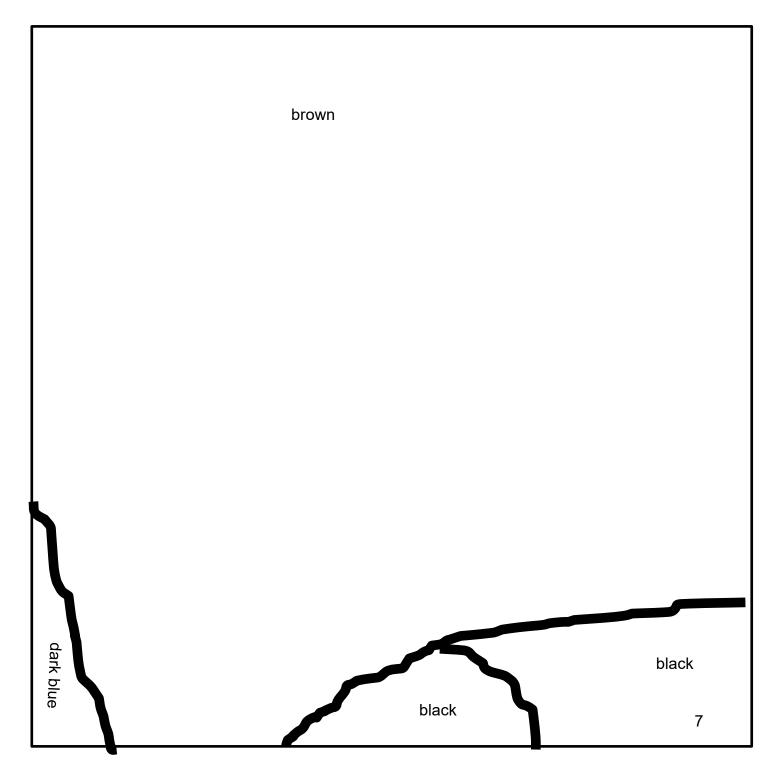
	blue	
brown		4

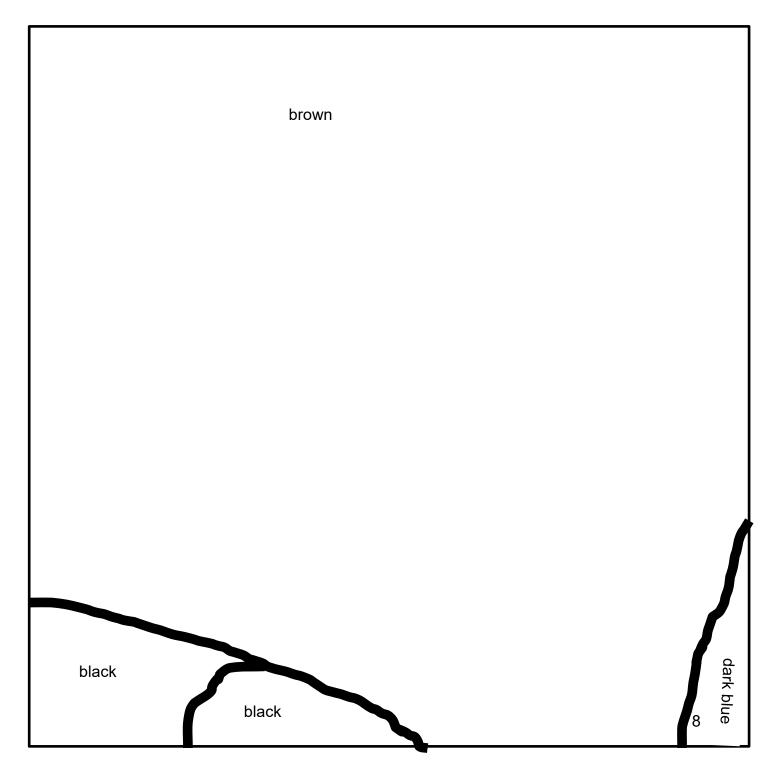


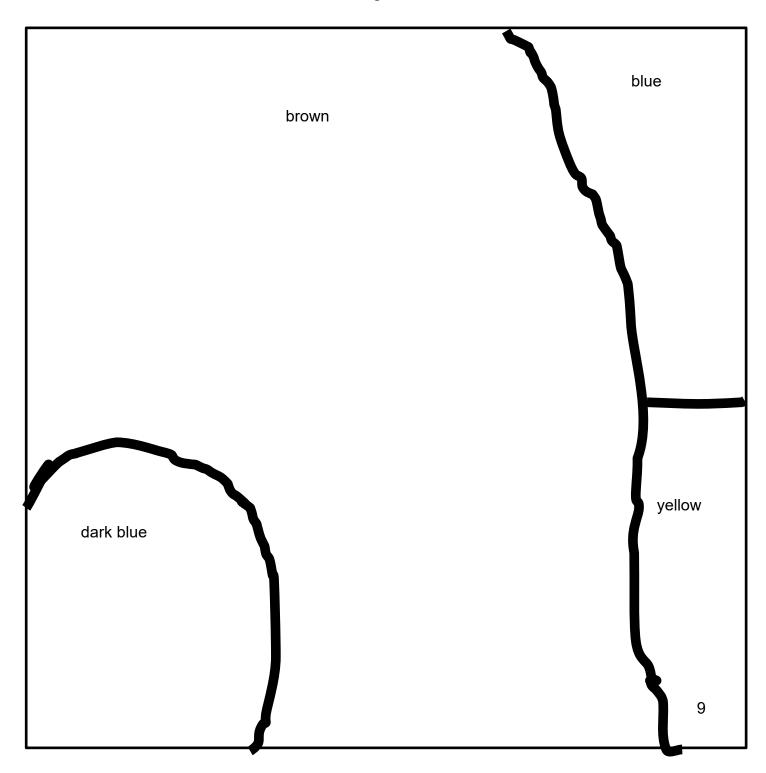
5

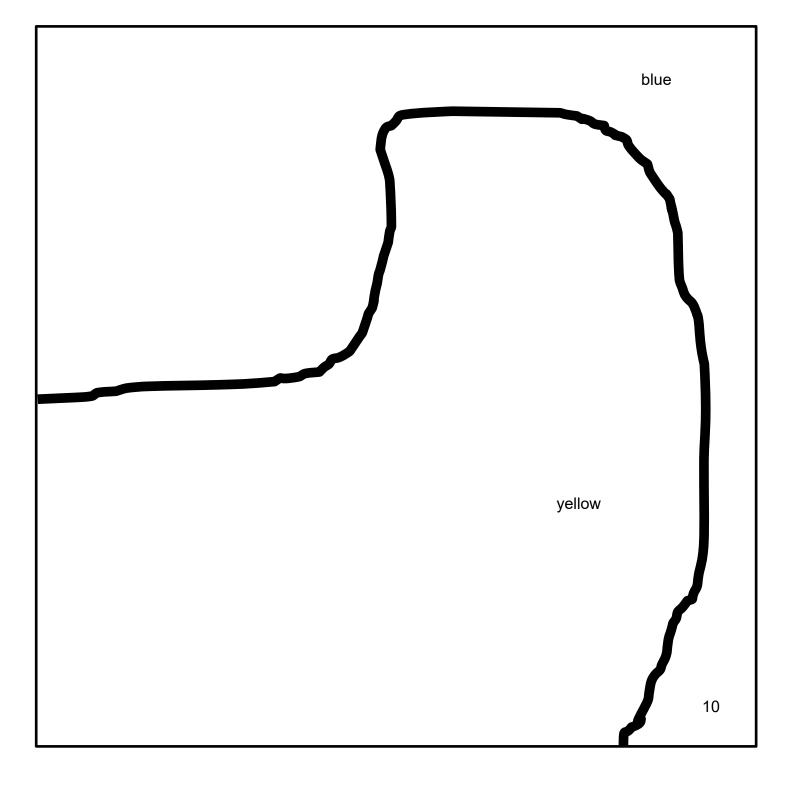
How Big Is a Buffalo?

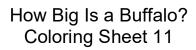


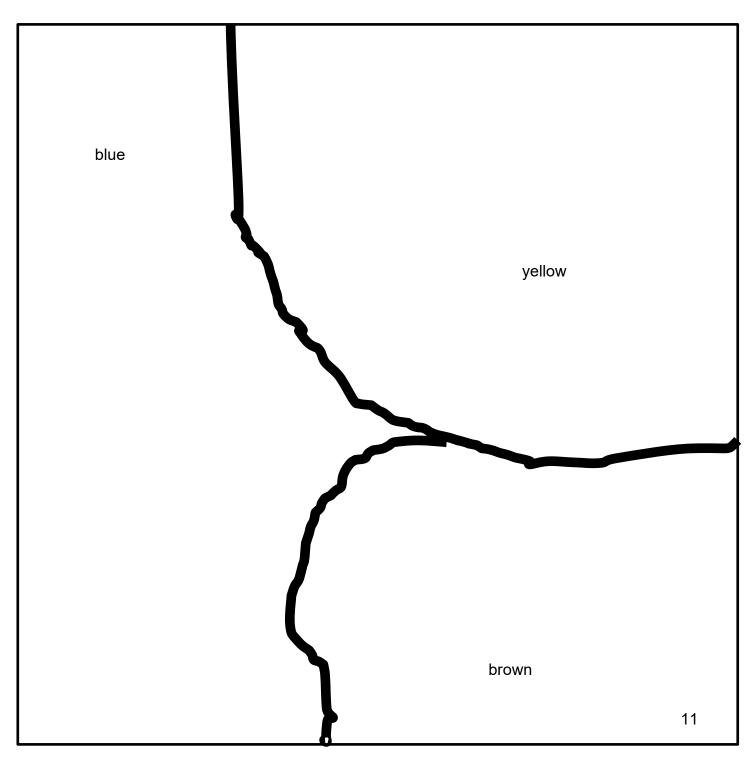


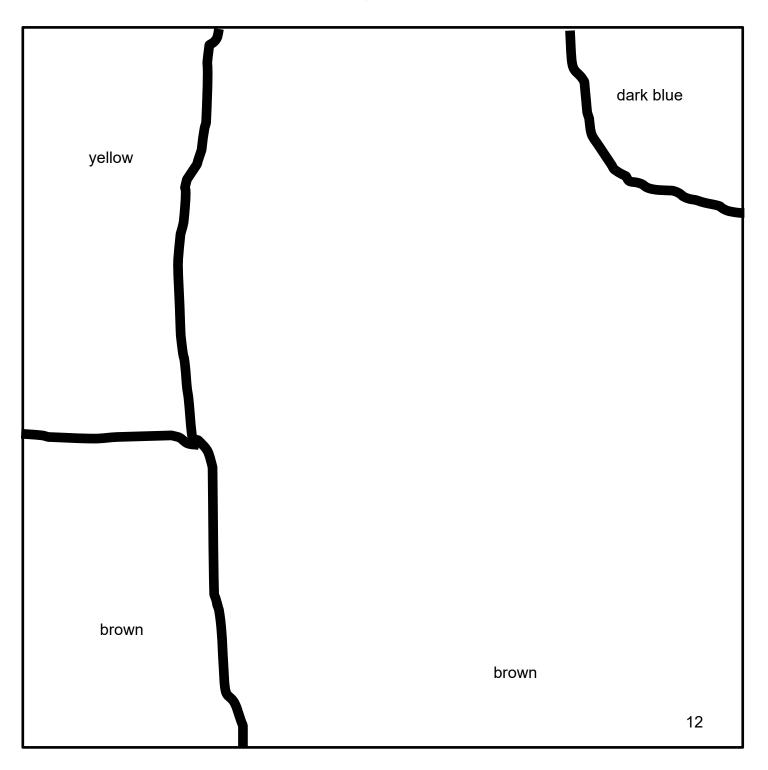


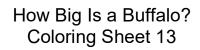


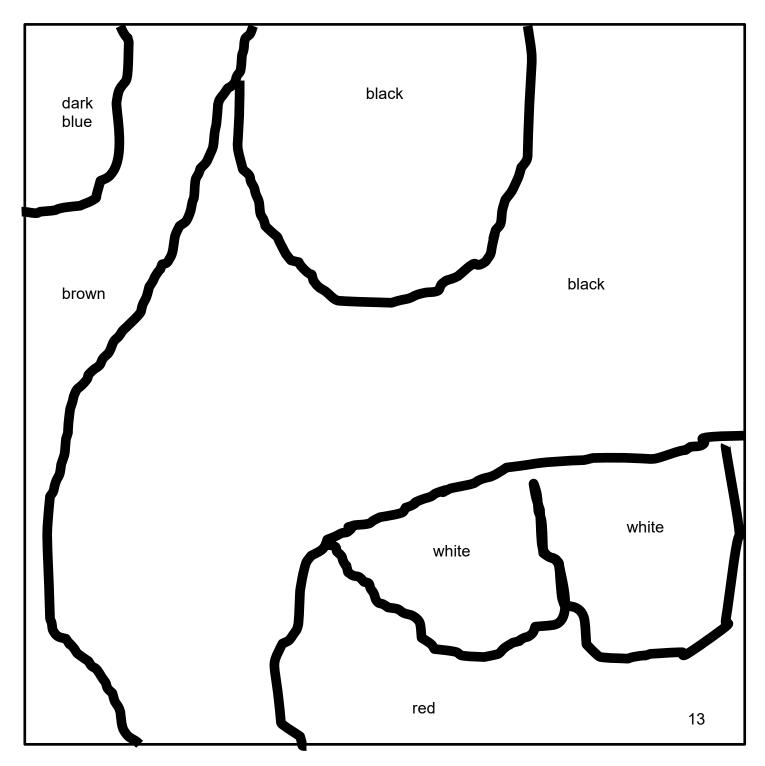


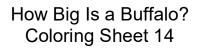


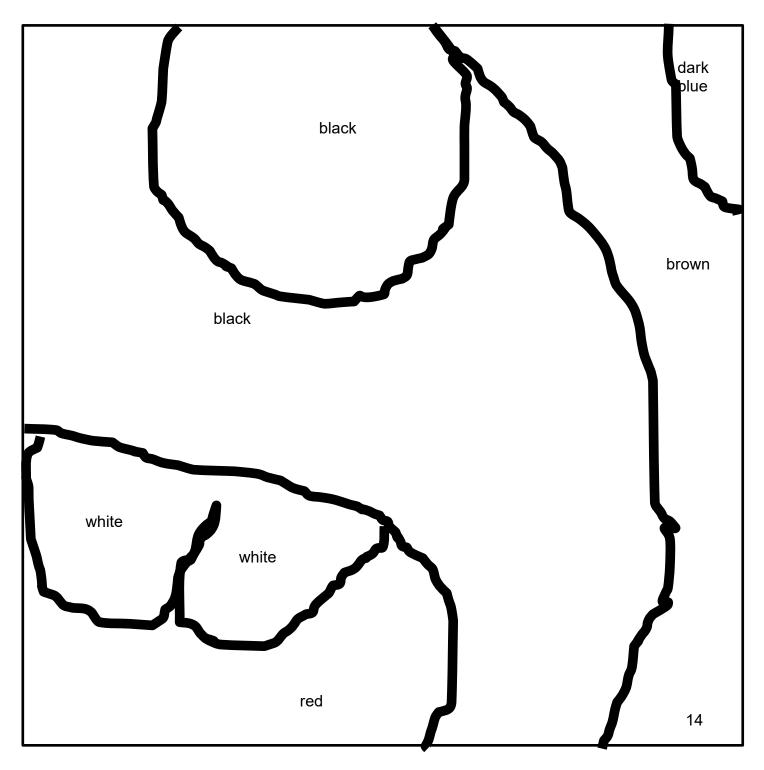


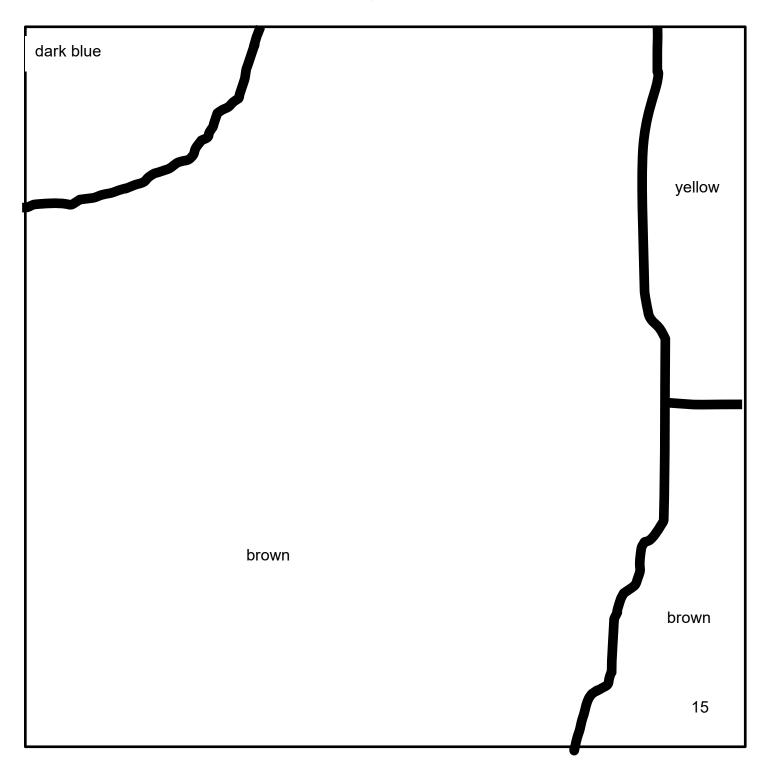


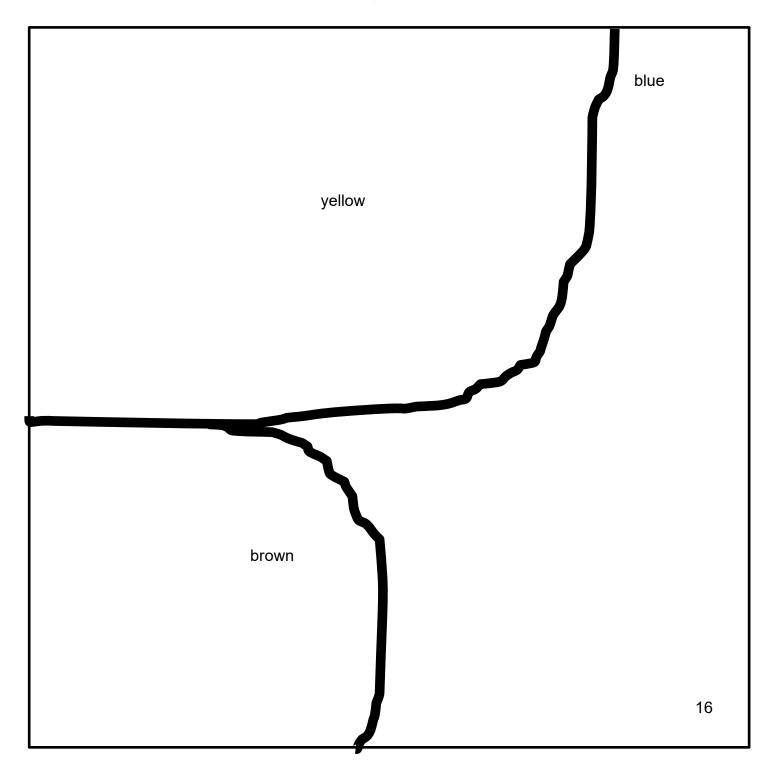


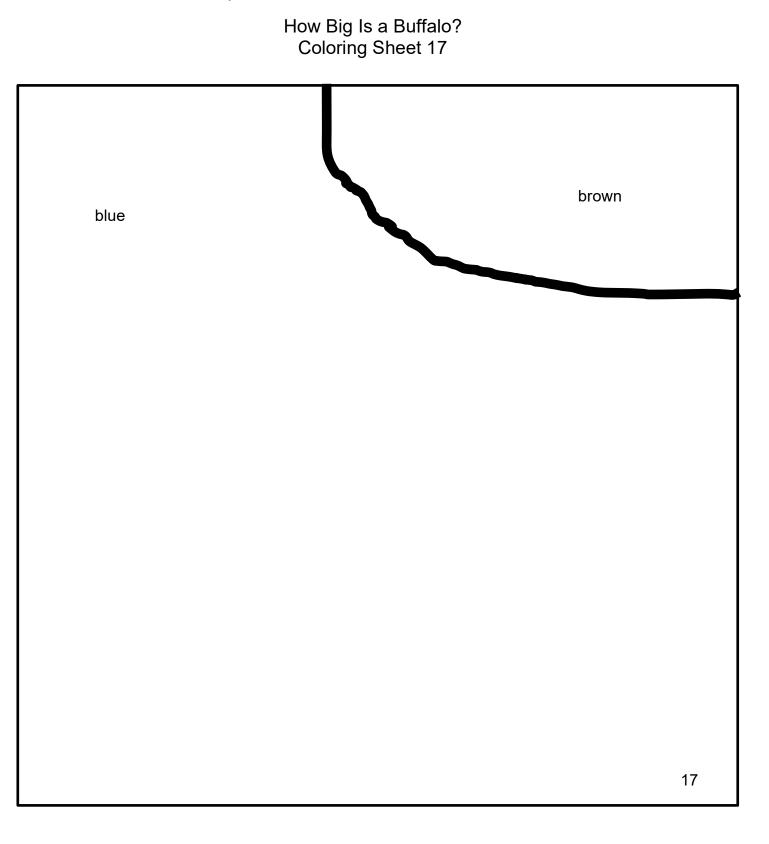


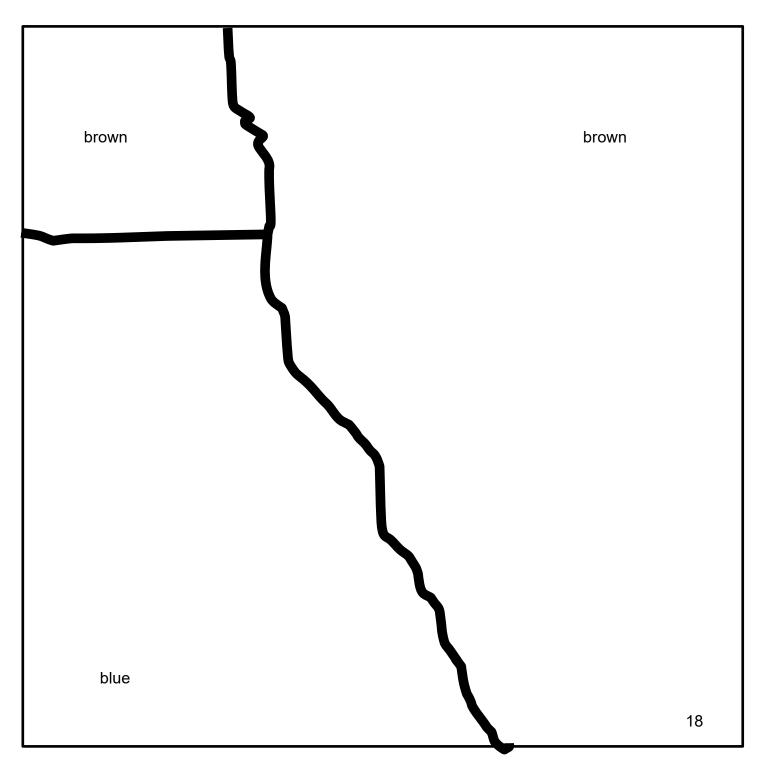


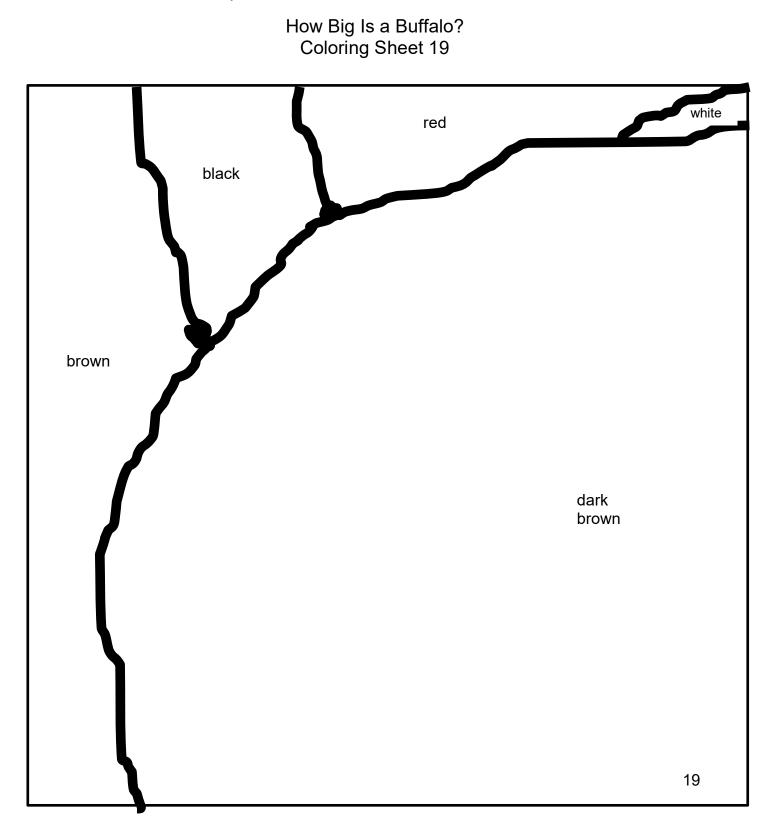




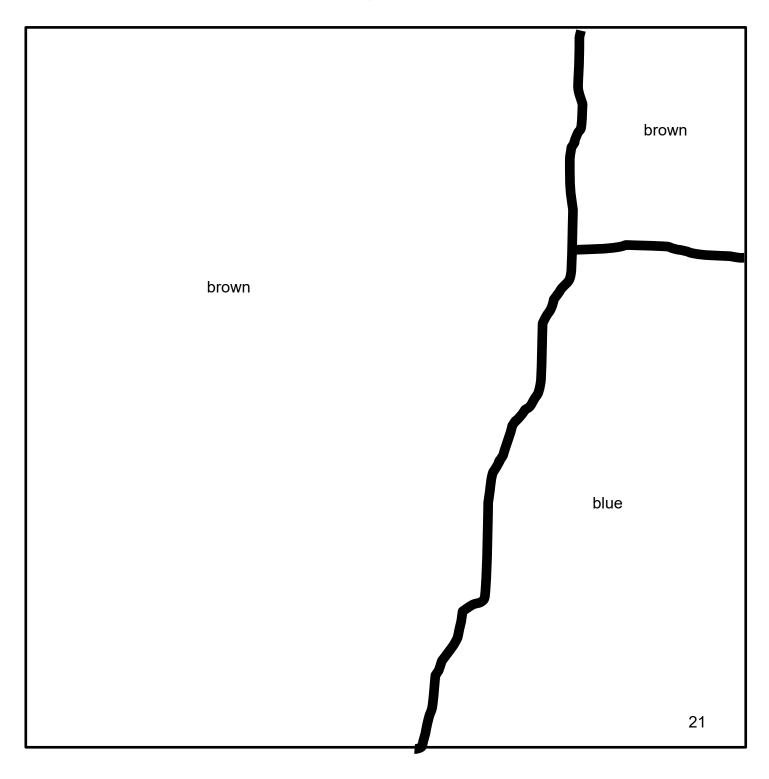


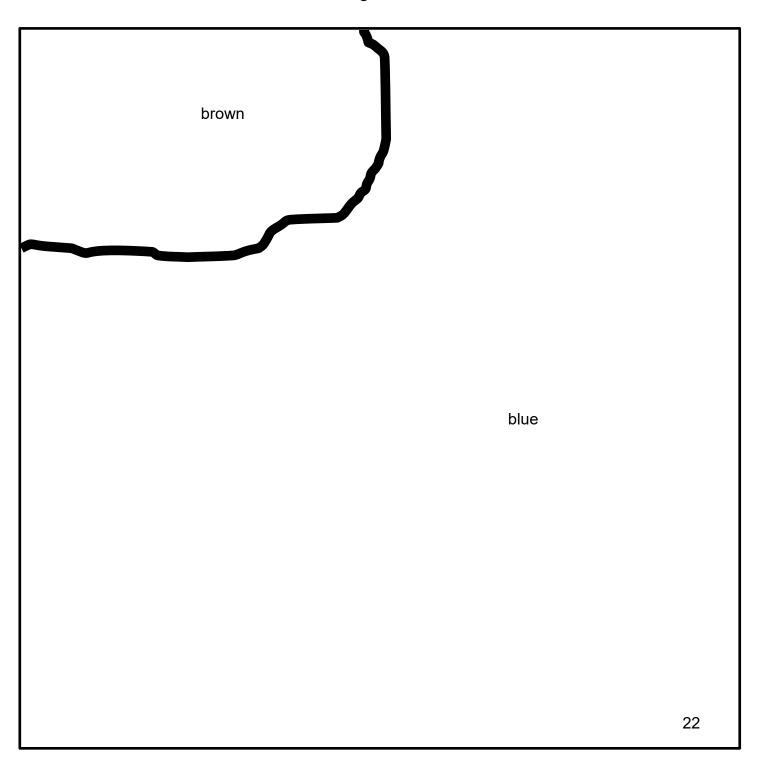


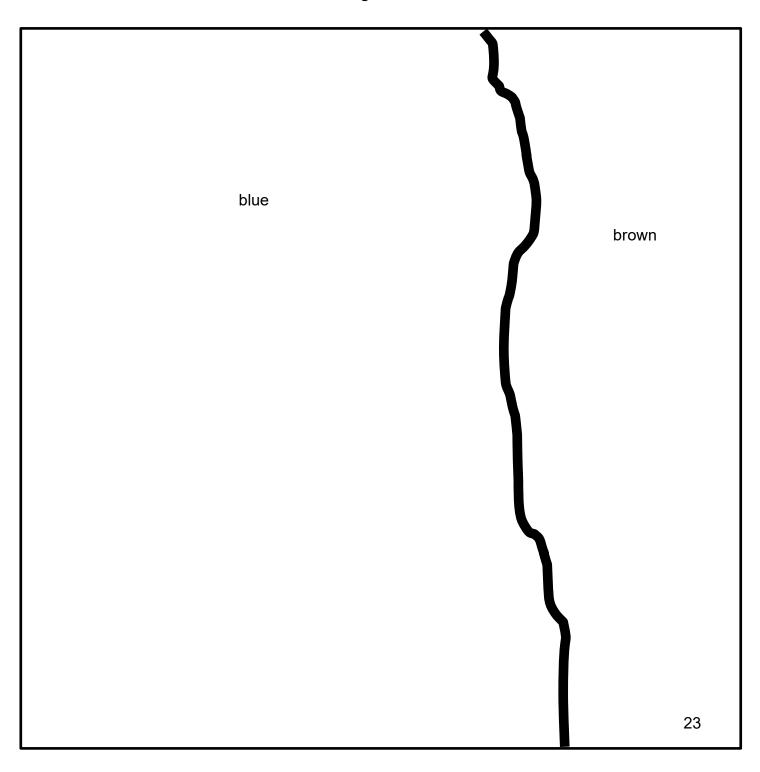


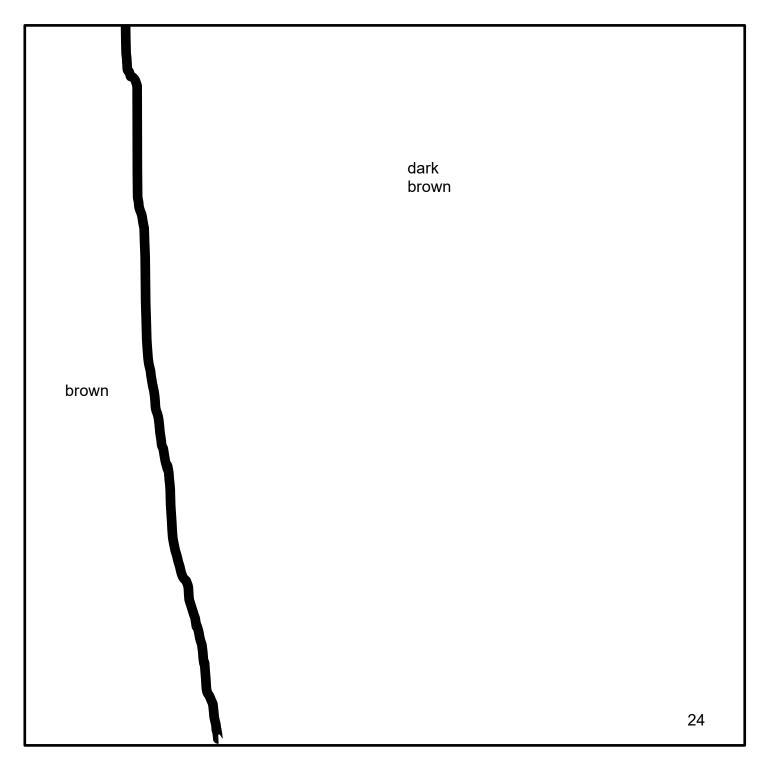


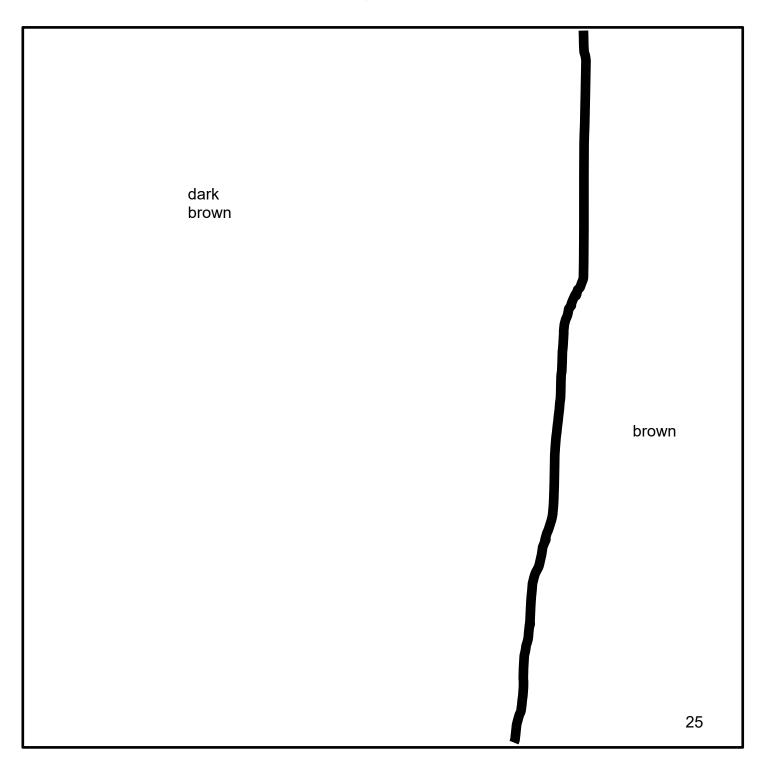


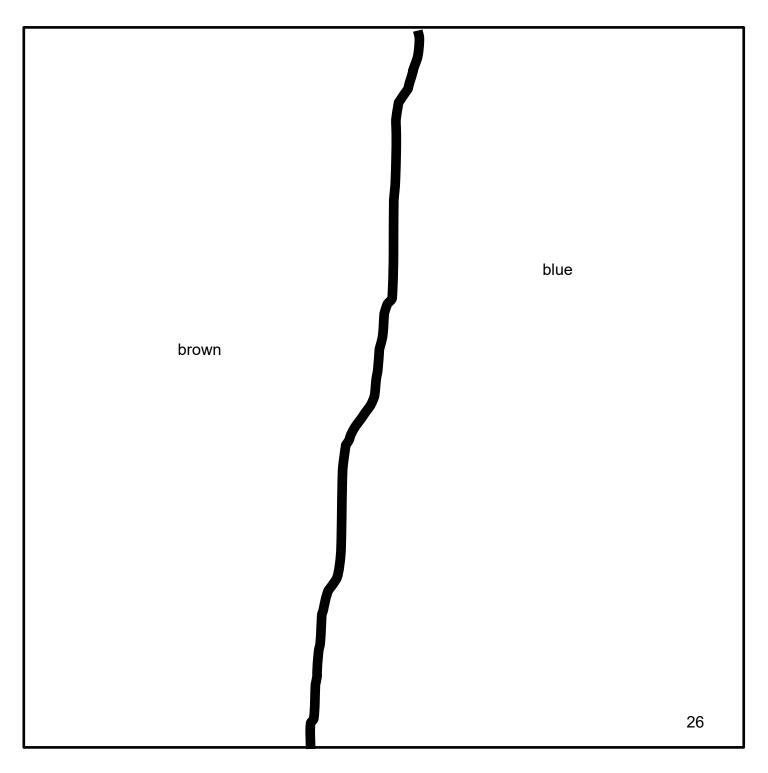


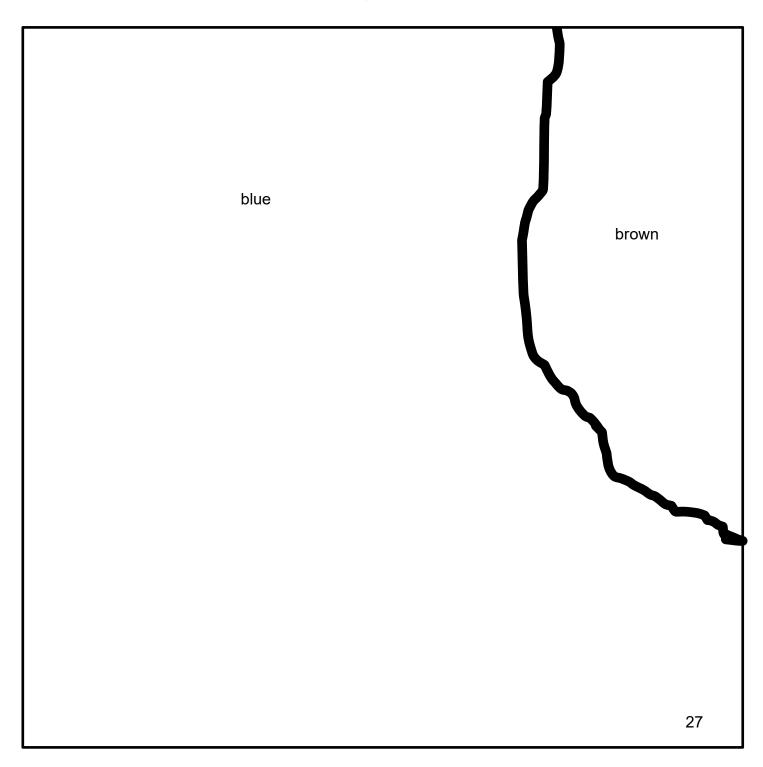















How Big Is a Buffalo? Coloring Sheet 29

